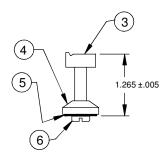
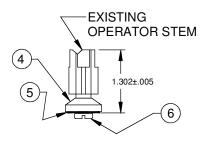
IF YOUR EXISTING OPERATOR STEM LOOKS LIKE THE ONE BELOW (COMES WITH THIS REPAIR KIT), ASSEMBLE COMPONENTS AS FOLLOWS:



SEAT & OPERATOR STEM ASSEMBLY DETAIL

IF YOUR EXISTING OPERATOR STEM LOOKS AS SHOWN BELOW (STAR TYPE), ASSEMBLE SEAT WASHER COMPONENTS TO IT AS FOLLOWS:

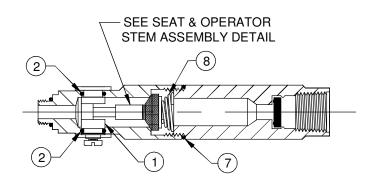


SEAT & OPERATOR STEM ASSEMBLY DETAIL



1455 KLEPPE LANE SPARKS, NV 89431-6467 1-888-640-4297 www.hawsco.com

VRKSP248



CLEAN VALVE THOROUGHLY AND LUBRICATE 'O' RINGS WITH 'O' RING LUBE BEFORE REASSEMBLING.

ITEM NO.	QUANTITY	DESCRIPTION	PART NUMBER
1	1	CAM OPERATOR	0003958006
2	2	'O' RING FOR CAM	0004763520
3	1	OPERATOR STEM	0003958014
4	1	SEAT WASHER	0006923650
5	1	HOLDER WASHER	0003074259
6	1	SCREW	0005205802
7	1	'O' RING OR GASKET	0004763538
8	1	SPRING	0005462528