

Surface Mount Manifold Housing Submittal - Page 1 of 3

Job or Customer	Job or Customer :					
Location :	Location:					
Engineer :	Engineer:					
☐ Complies with Spec☐ Alternate	Notes:					
Contractor:						
HeatLink Rep :						
Submitted By :		Date:				
Approved By :		Date:				
P.O. Number :		Date :				

Description

Allows easy access to the manifold through a locking, removable door. Satin coat steel is well suited for painting. Comes with one key lock and one or two coin/screwdriver locks per door. Space is available for mounting a StatLink® module above the manifold.

Technical Data

	Dimension								# of
Qty	Stk.#	Α	В	С	D1	E1	D2	E2	Locks
Single Door									
	72434	34-½" (876 mm)	28-1/2" (724 mm)	5- 7 ₈ " (149 mm)	32- 7 8" (835 mm)	26.9" (683 mm)	n/a	n/a	2
	72442	42-½" (1080 mm)	28-1/2" (724 mm)	5- % " (149 mm)	40- 1 %" (1038 mm)	26.9" (683 mm)	n/a	n/a	2
	72446	46-½" (1180 mm)	28-1/2" (724 mm)	5- % " (149 mm)	44-7/8" (1140 mm)	26.9" (683 mm)	n/a	n/a	3
Double Door									
	72469	69" (1753 mm)	28-1/2" (724 mm)	5- % " (149 mm)	32- 7 8" (835 mm)	26.9" (683 mm)	32- ½ " (835 mm)	26.9" (683 mm)	4
	72481	85" (2160 mm)	28-1/2" (724 mm)	5- 1 8" (149 mm)	32- 1 /8" (835 mm)	26.9" (683 mm)	44- 1 /8" (1140 mm)	26.9" (683 mm)	4
	72493	93" (2360 mm)	28-1/2" (724 mm)	5- 1 /8" (149 mm)	44- 1 /8" (1140 mm)	26.9" (683 mm)	44- 1 /8" (1140 mm)	26.9" (683 mm)	6

Options

Qty	Stk.#	Description
	71901	Key Lock that can field replace the coin/screwdriver lock of the manifold housing door.
	72401	Mounting Rails for flexible mounting of 1 1/4" Stainless Steel Manifolds and TwistSeal® Manifolds.

#71901

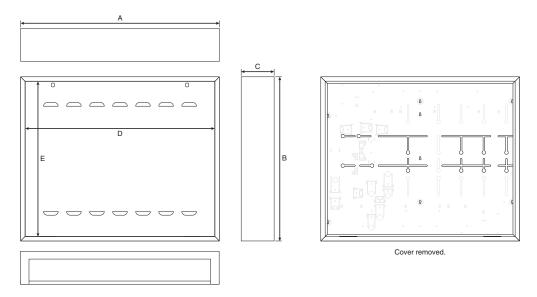


#72401




Dimension Diagram

Single Door



Double Door





Mounting Options

1 1/4" Stainless Steel Manifolds

- Even number loop manifolds with a left feed can be mounted using the vertical slots and supplied hardware.
- · Optional mounting rails allow for flexible positioning of even and odd loop manifolds with a left or right feed.
- If the material behind the housing is suitable, the manifold may be screwed to it through the back of the housing.

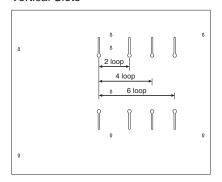
2" Stainless Steel Manifolds

Manifolds are mounted to the horizontal slots using supplied hardware.

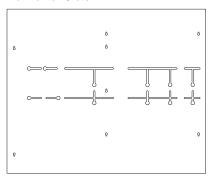
TwistSeal® Manifolds

- · Optional mounting rails allow for flexible positioning of even and odd loop manifolds with a left or right feed.
- If the material behind the housing is suitable, the manifold may be screwed to it through the back of the housing.

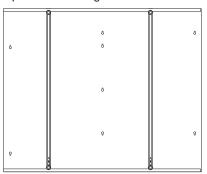
Vertical Slots



Horizontal Slots

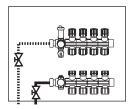


Optional Mounting Rails



Housing Selection

Selection tables include an allowance for 90° mains piping.



TwistSeal® Manifold Assembly Kit with Opt. Mounting Rails

	1	1/4"	SS	Manifold	
--	---	------	----	----------	--

Housing	79400	79402	79200	Vertical Slots	Opt. Mounting Rails	2" SS Manifold
72434	2-8	2–7	2-8	2, 4, 6	2-9	4–7
72442	9-12	8–11	9–12	8, 10	10-12	8–10
72446	_	12	_	12	_	11–12
72469	_	_	_	_	_	14-20
72481	_	_	_	_	_	22-24
72493	_	_	_	_	_	26-28

Installation

Installation must follow all of HeatLink's instructions and guidelines, including those in the installation instructions.

Related Documents

- HeatLink Limited Heating Warranty
- L672400 Surface Mount Manifold Housing Installation Instructions
- L672401 Mounting Rails for Surface Mount Housing Installation Instructions

Toll Free: 1-800-661-5332 Canada Fax: 1-866-450-1155 USA Fax: 1-800-869-6098

