MOEN

There is more than one version of this model.

DESCRIPTION

- Metal construction with chrome plated finish
- 1/2" IPS connections will accept standard ball nose connection
- Includes Protégé side spray with Duralock™ quick connect installation

OPERATION

Lever style handles

FLOW

Spout flow is limited to 1.5 gpm (5.7 L/min) at 60 psi

CARTRIDGE

- 1234 cartridge design
- Nonmetallic and stainless steel material

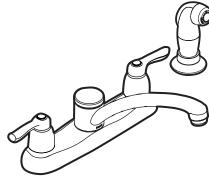
STANDARDS

- Third party certified to ASME A112.18.1/CSA B125.1 and all applicable requirements therein including NSF 61/9 & 372
- Complies with California Proposition 65 and with the Federal Safe Drinking Water Act
- ADA for lever handles

WARRANTY

- Lifetime limited warranty against leaks, drips and finish defects to the original homeowner
- 10 year limited warranty when used in a multifamily installation
- 5 year limited warranty when used in a commercial installation Visit www.moen.com/support for complete details and limitations

Page down to identify the version you have.



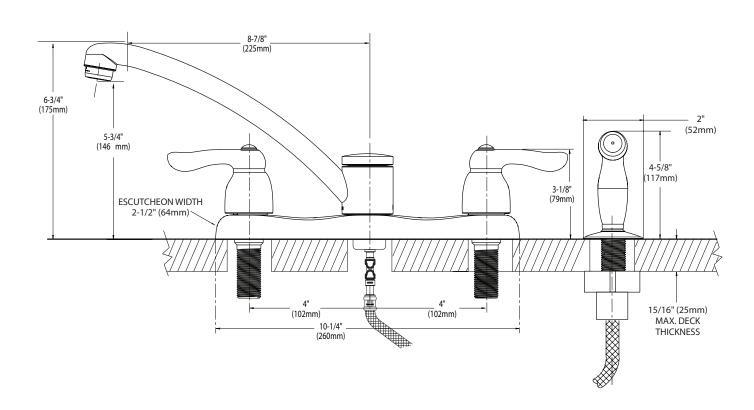
Specifications

CHATEAU® Two-Handle Kitchen Faucet

Model: 7907 with side spray

Model: 7906 less side spray

NOTE: THIS FAUCET IS DESIGNED TO BE INSTALLED THROUGH HOLES - 1" MIN. DIA. AND ON 4" CENTERS



CRITICAL DIMENSIONS

(DO NOT SCALE)

MOEN[®]

Specifications

DESCRIPTION

- Metal construction with chrome plated finish
- 1/2" IPS connections will accept standard ball nose connection
- Includes Protégé side spray with Duralock™ quick connect installation

OPERATION

Lever style handles

FLOW

Spout flow is limited to 1.5 gpm (5.7 L/min) at 60 psi

CARTRIDGE

- 1224 cartridge design
- Nonmetallic and stainless steel material

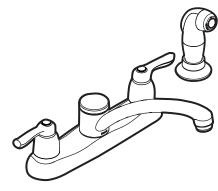
STANDARDS

- Third party certified to ASME A112.18.1/CSA B125.1 and all applicable requirements therein including NSF 61/9 & 372
- Complies with California Proposition 65 and with the Federal Safe Drinking Water Act
- ADA for lever handles

WARRANTY

- Lifetime limited warranty against leaks, drips and finish defects to the original homeowner
- 10 year limited warranty when used in a multifamily installation
- 5 year limited warranty when used in a commercial installation

Visit www.moen.com/support for complete details and limitations

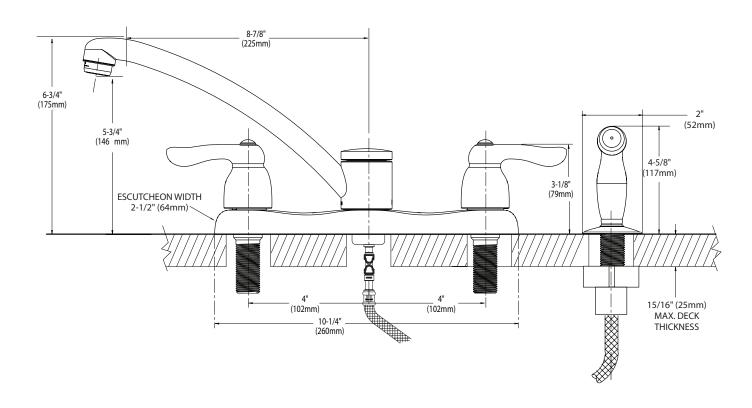


CHATEAU® Two-Handle Kitchen Faucet

Model: 7907 with side spray

Model: 7906 less side spray

NOTE: THIS FAUCET IS DESIGNED TO BE INSTALLED THROUGH HOLES - 1" MIN. DIA. AND ON 4" CENTERS



CRITICAL DIMENSIONS

(DO NOT SCALE)

FOR MORE INFORMATION CALL: 1-800-BUY-MOEN www.moen.com

MOEN[®]

Specifications

DESCRIPTION

- Metal construction with chrome plated finish
- 1/2" IPS connections will accept standard ball nose connection for 3/8" tubing
- Includes Protégé side spray with Quick connect installation

OPERATION

· Lever style handles

FLOW

Spout flow is limited to 2.0 gpm (7.6 L/min) at 60 psi

CARTRIDGE

- · 1224 cartridge design
- Nonmetallic and stainless steel material

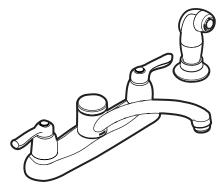
STANDARDS

- Third party certified to ASME A112.18.1/CSA B125.1 and all applicable requirements therein including NSF 61/9 & 372
- Complies with California Proposition 65 and with the Federal Safe Drinking Water Act
- ADA for lever handles

WARRANTY

- Lifetime limited warranty against leaks, drips and finish defects to the original homeowner
- 10 year limited warranty when used in a multifamily installation
- 5 year limited warranty when used in a commercial installation

Visit www.moen.com/support for complete details and limitations

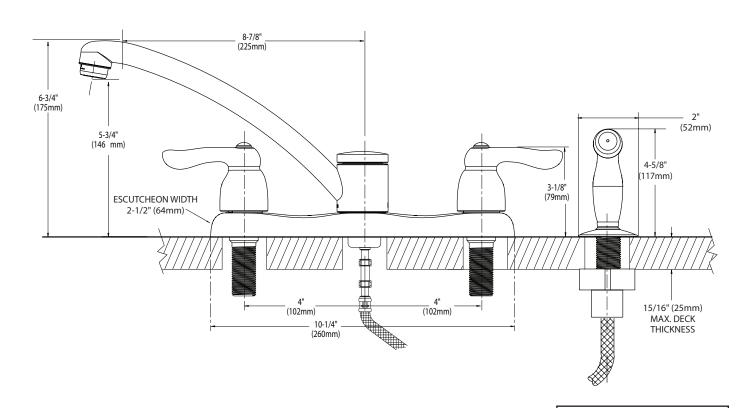


CHATEAU®
Two-Handle Kitchen Faucet

Model: 7907 with side spray

Model: 7906 less side spray

NOTE: THIS FAUCET IS DESIGNED TO BE INSTALLED THROUGH HOLES - 1" MIN. DIA. AND ON 4" CENTERS



CRITICAL DIMENSIONS

The use of aerator part 116711 reduces flow to a maximum of 1.5 gpm (5.7L/min.)

FOR MORE INFORMATION CALL: 1-800-BUY-MOEN www.moen.com

MOEN[®]

Specifications

DESCRIPTION

- Metal construction with chrome plated finish
- 1/2" IPS connections will accept standard ball nose connection for 3/8" tubing
- Includes hose and spray

OPERATION

Lever style handles

FLOW

Aerator is limited to 2.0 gpm (7.6 L/min) at 60 psi

CARTRIDGE

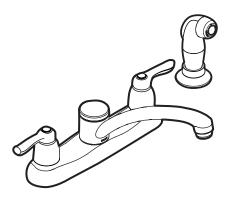
- 1224 cartridge design
- Nonmetallic and stainless steel material

STANDARDS

- Third party certified to ASME A112.18.1/CSA B125.1 and all applicable requirements therein including NSF 61/9 & 372
- Complies with California Proposition 65 and with the Federal Safe **Drinking Water Act**

WARRANTY

- Lifetime limited warranty against leaks, drips and finish defects to the original homeowner
- 10 year limited warranty when used in a multifamily installation
- 5 year limited warranty when used in a commercial installation Visit www.moen.com/support for complete details and limitations

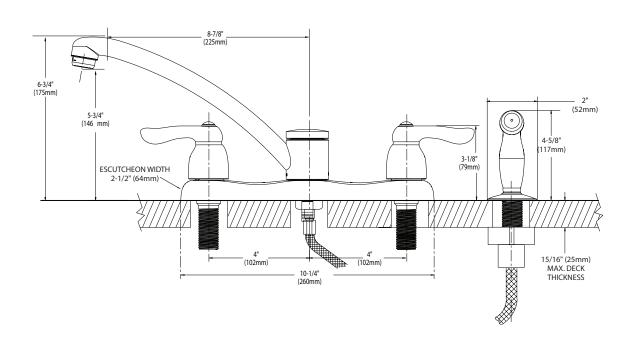


CHATEAU® Two-Handle Kitchen Faucet

Model: 7907 with side spray

Model: 7906 less side spray

NOTE: Designed to be installed through 4 holes - 1" min. dia. and on 4" centers



CRITICAL DIMENSIONS

The use of aerator part 116711 reduces flow to a maximum of 1.5 gpm (5.7L/min.)