

# Constant Voltage Phase/Triac dimmable driver---50W series PWM output



## **Features**

- Output constant voltage
- Universal AC input: 100 130VAC
- Power Factor: up to 0.65
- High Efficiency: up to 84%
- Protection: short circuit/over loading/over current/over temperature
- Full protection plastic housing IP20
- Easy installation
- Cooling by free air convection
- Compatible with Forward Phase, Triac, MLV Dimmers
- Strong compatibility, flicker-free dimming
- Suitable for LED Lighting and moving sign applications and others
- Compliance to worldwide safety regulations for lighting
- 3 Year Warranty



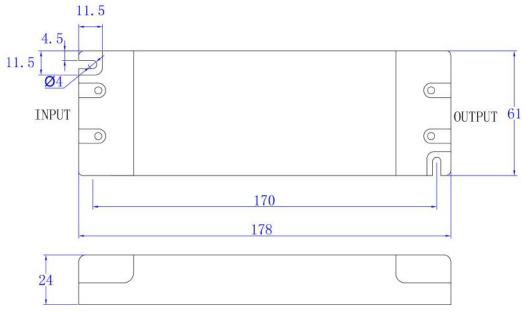
# Specification

MODEL		GLS-12050-TD
CERTIFICATES		ETL, CETL, FCC
OUTPUT	DC Voltage	12V
	Voltage Tolerance	±0.5V
	Rated Current	4.17A
	Rated Power	50W
INPUT	Voltage Range	100 - 130VAC
	Frequency Range	50 - 60HZ
	Power Factor (Typ.)	PF≥0.65
	Efficienecy (Typ.)	83%
	AC Current (Typ.)	0.84A
	Leakage Current	<0.70mA/110VAC
PROTECTION	Short Circuit	Hiccup mode, recovers automatically after fault condition is removed
	Over Current	≥1.4*l out
	Over Loading	≤120%
	Over Temperature	$100^{\circ}$ C± $10^{\circ}$ C The output voltage will turn off when the temperature is higher than $100^{\circ}$ C± $10^{\circ}$ C. After the temperature drops off, recovery is automatic
ENVIRONMENT	Working Temperature	-40° - +70°C
	Working Humidity	20 - 90% RH non-condensing
	Storage Temp. Humidity	-40 - +80°, 10 - 95% RH
	Temp. Coefficient	±0.03%/°C (0 - 50°)
	Vibration	10 - 500Hz, 2G 10min/1 cycle, period for 60min each along X, Y, Z axes
SAFETY & EMC	Safety Standards	UL1312
	Withstand Voltage	I/P - O/P: 1500KVAC
	Isolation Resistance	I/P - O/P: 100MΩ/500VDC/25°C/70%RH
	EMC Emission	FCC Part 15B
DIMENSIONS	Net. Weight	0.35Kg
	Size	178x61x24mm (7.00"x2.40"x0.94") (LxWxH)

Notes

- 1. All parameters if NOT specially mentioned are measured at 110VAC input , rated load and 25 °C of ambient temperature.
- 2. To extend the driver's using life ,please reduce the loading at lower input voltage.
- 3.Loading should be 5-100%.

### ■50W Phase/Triac Dimmable driver Mechanical Specification

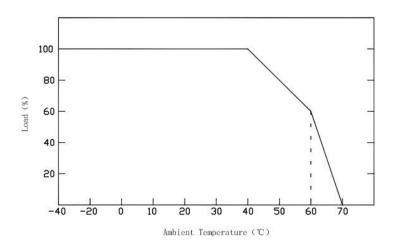


- ※ Input (L) and (N) to be connected AC,
- ※Output Positive side (+), Negative side (-) to be connected led lighting.
- Note: Any other requests we can customized.

### **■**Dimming Operation

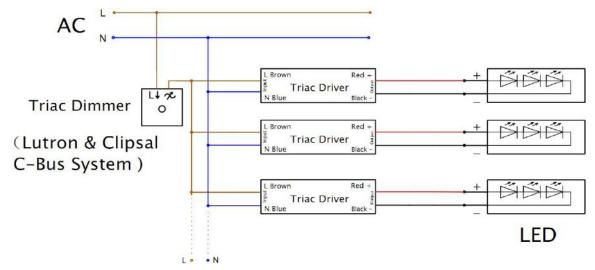
- \*\*The Pulse-Width Modulation (PWM) of output voltage can be adjusted through input terminal of the AC phase line(L) by connection a triac dimmer.
- \*\*Usually matching with Forward phase , leading edge , Magnetic low voltage triac dimmers, (or Reverse phase, trailing edge ,Electric low voltage, Triac Dimmers can be customized!)
- \*\*Please try to use dimmers with power at least 2.5 times as the output power of the driver.

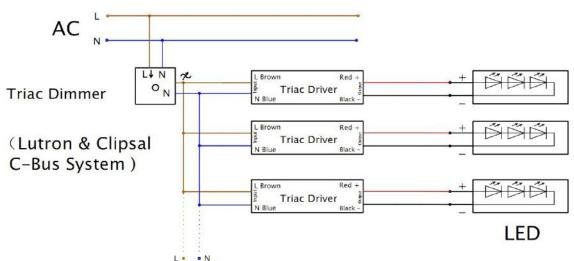
## **■**Derating Curve

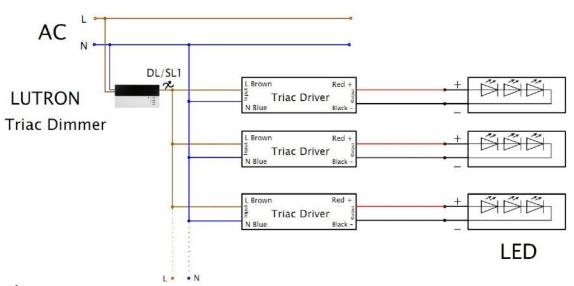


\*\*To extend their life, please refer to the Derating Curve and derate according to the temperature.

#### **■** Connecting Diagram







#### **Instructions:**

- 1) This driver should be installed by a qualified professional.
- 2) Please make sure the transformer is installed with adequate ventilation around it to allow for heat dissipation.
- 3) Ensure that wiring is correct before testing in order to avoid light and power supply damage.