
Exhibit 6032 IF DTF Acrylic Alcove Bathtub



Standard Colors:

Bone (004)

White (001)

Biscuit (007)

Certifications



Recommended products (Visit our website for a complete list of our recommended products)

No	Description
□ 136695	Revelation Round 56-59 x 56 ¾-59 ¼ in. 8mm Sliding Tub Door for Alcove Installation
□ 138760	Inverto 56-59 x 55 ½-59 in. 8mm Sliding Tub Door for Alcove Installation
□ 135330	Incognito 57 Shaker 56-59 x 56 ¾ in. 8mm Sliding Tub Door for Alcove Installation

Exhibit 6032 IF DTF Acrylic Alcove Bathtub

Model number:

ŧ

19 1/8"

28

3"

2 1/4"

2 7/8"

Dimensions: 59.75" x 31.875" x 20"

59 3/4"

44

53 1/2"

10"

Ð

15 7/8"

-8/L

m

4

105550

Installation: Alcove

Material: Acrylic

Dimensions

59 3/4 x 32 x 20 In. (1518 x 810 x 508 mm)

Water Capacity

46 gallons - 173 liters

Weight

85 lbs - 38.55 kg

Bathing Well

53 1/2 ln. x 26 ln. (1359 mm x 660 mm)

Deep Sump Height

16.25 In. - 413 mm

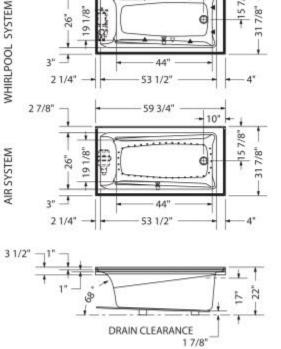
Deck Width

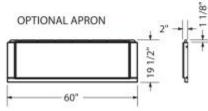
2.875 In. - 73 mm

Drain location:

Left

Right





(A): Indicates whirlpool jets positioning

△): Indicates suction positioning
): Indicates airjets positioning

(△): Indicates suction positioning
(●): Indicates alights positioning
(♥): Indicates chromatherapy light positioning
All dimensions are approximate. Structure measurements must be verified against the unit to ensure proper fit.

Project:

Contractor:

Representative:

Date: Tel:

Notes: