Exhibit 6036 IFS AFR DTF Acrylic Alcove Bathtub

Model number:

106229-000-001-108

Dimensions:

59.875" x 36" x 20"

Installation: A

Alcove

Material:

Acrylic

Standard Features:

- Rectangular shape bathtub in alcove installation
- Available in Above-the-Floor Rough (AFR) or not
- Minimalist look with discreet armrests and textured floor
- · Double tiling flange
- When equipped with a system, the unit comes with an access panel

Systems:

Whirlpool

Combined Whirlpool/Aeroeffect

Aeroeffect

Standard Colors:

White

Certifications

MAAX products adhere to one or more of the following certifications:





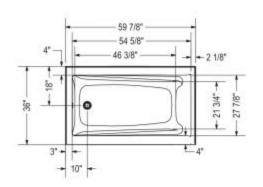


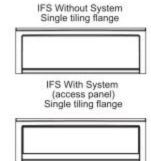
Exhibit 6036 IFS AFR DTF Acrylic Alcove Bathtub

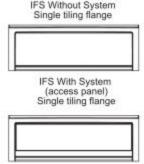
Model number:

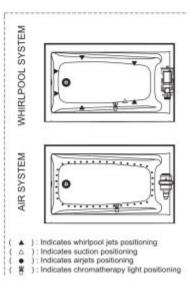
106229-000-001-108

Dimensions: 59.875" x 36" x 20" **Installation:** Alcove Material: Acrylic











60 x 36 x 20 ln. (1521 x 914 x 508 mm)

Water Capacity

56 gallons - 214 liters

Weight

80 lbs - 36 kg

Bathing Well

54 3/4 ln. x 28 ln. (1387 mm x 708 mm)

Deep Sump Height

16.375 In. - 416 mm

Deck Width

4 In. - 102 mm

Drain location:

Left

1" Single integrated tiling flange (not shown) 2" Double integrated tiling flange (not shown) Drop-in model (Shown)	20" AFR 18" NOT-AFR
3" AFR 1" NOT-AFR	68°
Overflow 17 1/2" AFR 15 1/2" NOT-AFR	, ,

Technical drawing is universal for all Exhibit 6036 configurations.

Wood support design may vary, Single Integrated tiling flange: 1" height x 1/4" thickness (not shown) Double Integrated tiling flange: 2" height (not shown)

All dimensions are approximate. Structure measurement must be verified against the unit to ensure proper fit.

			Right		
Project:					
Contractor:					
Representative:					
Date:		'			
Tel:					
Notes:		'		,	

