# MODEL 1300-10 | 1302-14 | 1303-16





FC 📖 🤁 🔜 🕕

#### WARNING

# WARNING — THE INSTALLATION MUST BE CARRIED OUT BY A QUALIFIED ELECTRICIAN.

- 1. LED Flush Mounts are suitable for using in damp locations
- 2. Please keep the LED Flush Mounts away from any corrosive substance, and please use dry cloth when you clean it
- 3. LED Flush Mounts can only be installed by a qualified electrician
- 4. Before installation or maintenance, please disconnect the power to prevent electric shock

#### **Application Notice**

- 1. Turn OFF the power supply at the fuse or circuit breaker box before you install the fixture
- 2. Ground the fixture to avoid potential electric shocks and to ensure reliable starting
- 3. Double-check all connections to be sure they are tight and correct
- 4. Wear rubber soled shoes and work on a sturdy wooden ladder
- 5. This fixture is designed for use in a circuit protected by a fuse or circuit breaker. The fixture is also designed to be installed in accordance with local electrical codes. If you are unsure about your wiring, consult a qualified electrician or local electrical inspector, and check your local electrical code
- 6. WARNING RISK OF CUTS: Some metal parts in the fixture may have sharp edges. To prevent cuts and scrapes, wear gloves when handling the parts
- 7. WARNING RISK OF FIRE: Use 120V AC 50/60Hz circuits
- 8. DO NOT change the LED light source or driver inside under any circumstance
- 9. DO NOT cover the fixture with any heat insulated materials

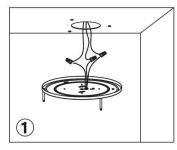
#### CAUTION

## PLEASE READ INSTRUCTION BEFORE COMMENCING INSTALLATION AND RETAIN FOR FUTURE REFERENCES. Electrical products can cause death or injury, or damage to property.

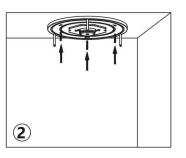
If in any doubt about the installation or use of this product, consult a competent electrician.

### **INSTALLATION GUIDE**

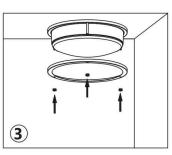
#### **Surface Mounting Installation**



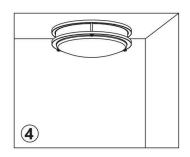
1. Cut off the power, connect the wire



2. Fix the light on the J-box



3. Put the cover on the light and secure the screws



4. Installation is complete

ORTECH reserves the right to modify at any time, without notice, any or all of our product's features, designs, components and specifications to meet market changes.

13376 Comber Way375 Admiral BlvdSurrey BC V3W 5V9Mississauga, ON L5T 2N1

€ 1-888-543-6473
I-888-541-6474