

Bottle Fillers, Water Coolers and Drinking Fountains



MODEL NO. BFEZ168-BCD
EZReach Compact Chilled Bottle Filler



CUSTOM COLORS
H2O-To-Go!® Indoor Bottle Filler
with Barrier-Free Water Cooler
BF12-BCD with A171





MODEL NO. BF12-BCD WITH A171 SERIES MODEL NO. BFEZ168-BCD





FEATURES AND BENEFITS

H₂O-To-Go!° FEATURES

- Hygienic sensor operation
- Multiple filtration options
- Maintenance friendly design
- LED-illuminated backsplash
- Universal Mounting Bracket
 - Alcove-Style
 Antimicrobial Backsplash

EZREACH® COMPACT SURFACE MOUNTED CHILLED BOTTLE FILLER



The Murdock® EZReach® compact bottle filler is two-thirds the size of standard bottle fillers and universally designed to fit most applications.

FEATURES AND BENEFITS

- Sanitary sensor operation
- Crisp, chilled water
- Surface-mounted for easy install
- Front access panel for easy maintenance
- Perfect for kids!
- 12" wall projection (instead of 18")



Custom colors & logos



H²O-To-Go!® Indoor Bottle Filler with Barrier-Free Water Cooler BF12-BCD with A171 Series



H²O-To-Go!® Wall Mount Indoor Bottle Filler BF16-BCD

POWDERCOATED LOGOS

For a look that's more personal, we can integrate powder coated logos, colors and decals on most any Murdock® unit. Simply provide us with your team, company or personal logo for a truly unique drinking fountain.

STANDARD FINISHES

Visit www.murdockmfg.com to see all available color and finish options for our products. Finishes not available on every product.



murdock[®] Enviro-Glaze[®]

Murdock Manufacturing has developed a color coating system which will allow you to purchase durable stainless steel fixtures in designer colors. The Enviro-Glaze® finish is a superior finish which gives you a colorful and functional alternative to a stainless steel finish.

Color Selection



Silver Sage Patina EG-01 *







EG-05




Autumn Bronze EG-03



River-Rock Granite



Raindrop EG-06



Onyx (black)

Yukon Brass

EG-04



Textured Onyx (black) EG-08



Diamond White EG-09



Snow White EG-10 *



Pearl White

EG-11 *



Solar Flame (yellow) EG-12



Alpine Lake (blue) EG-13



Firehouse Red EG-15 *



Matte White EG-26



Textured Fairway Green EG-27



Textured Firehouse Red EG-28



Textured Alpine Lake EG-29

Note: Printed color swatches may differ slightly from actual Enviro-Glaze® coating. Contact your local representative for samples.

^{*}For Indoor Use Only

MURDOCK MAINTENANCE ADVANTAGE

Easy Maintenance + Fewer Parts = MORE SAVINGS!

LESS TIME: Routine maintenance takes 2 minutes

LESS MAINTENANCE: Access water shut off, cartridge, and filter from the front without removing the shroud!

LESS EXPENSE: Fewer parts to repair and

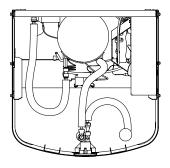
less expensive parts

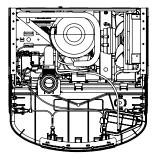
LESS WORK: Universal rough-in will match existing footprints for easy retrofit

WATER SHUT OFF: Exclusive, patented Auto-Stop feature

PREMIUM FEATURES AT A VALUE PRICE

OURS VS THEIRS





Murdock Water Cooler
27 Parts

Competitor's Water Cooler 60+ Parts

murdock[®] BOTTLE FILLERS So light & easy to service!



Easy access with only two top screws to loosen

Self-holding, lightweight face tilts forward for easy maintenance

murdock® AUTO-STOP



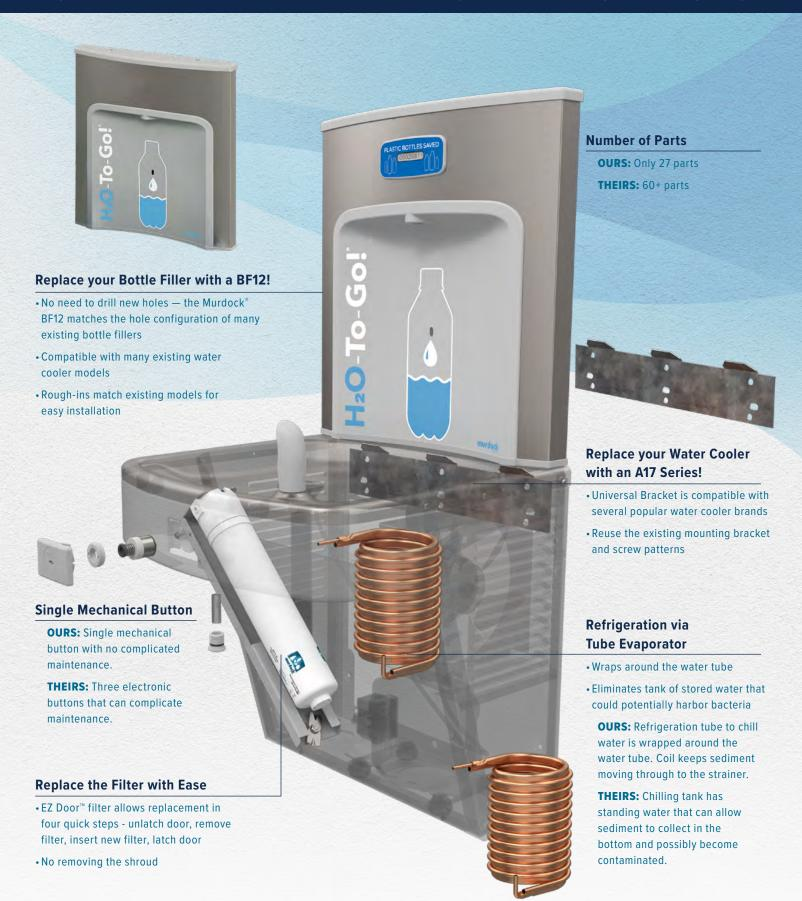
AUTO-STOP allows cartridge and strainer service without removing cooler deck to access water supply stop

PATENT No. 10,100,933





OTHER A171 AND A172 MAINTENANCE ADVANTAGE FEATURES





A17-VR Series

- All-Stainless steel cabinet
- Welded louver screens
- Tamper resistant fasteners
- Available as Single and Universal Bi-Level







Barrier-Free Vandal-Resistant Button Wall Mount Water Cooler A171108S-VR

A17FGVR Series

- 14-gauge stainless steel welded construction
- Removable louver screens for internal access
- Tamper resistant fasteners
- Vandal resistant
- Available as Single and Bi-Level



Barrier-Free 14-Gauge Stainless Steel Wall Mount Water Cooler A171408S-FG-VR





Barrier-Free Vandal-Resistant Button Wall Mount Bi-Level Water Cooler A172108S-VR



and bottom shroudADA compliant

coated galvanized steel cabinet

Barrier-Free Wall Mount
Universal Bi-Level Water
Cooler Granite Finish with
A172108F-UBL



H²O-To-Go![®] Indoor Bottle Filler with Barrier-Free Water Cooler (BF12-BCD with A171)

Vandal-resistant stainless steel body Custom colors and logos available Cost-effective

FEATURES & BENEFITS

- 1 "Replace Filter" indicator message
- 2 Bottle Counter Display (BCD), optional
- 3 Automatic LED lighting (standard) with BCD option
- 4 No-splash 1 gpm laminar flow
- 5 Sensor-activated water flow
- 6 Recessed curvature provides easy filling for all bottle sizes
- 7 Grey trim allows for seamless components
- 8 Antimicrobial flexible bubbler, push button and backsplash
- Single basin drain to lessen potential bacterial growth

Patent No. D873,608



(Shown with optional Bottle

Counter Display)



Bottle Fillers

Stand Alone and Water Cooler Mounted

BF16 SERIES - WALL MOUNT

Stand alone H²O to-go!® indoor bottle filler (Shown with optional Bottle Counter Display)

- Easy to read digital filter notice and Bottle Counter Display (optional BCD)
- 2 Automatic LED lighting (standard) with BCD option
- Sensor-activated water flow
- 4 Recessed curvature provides easy filling for all bottle sizes
- 5 The catch tray offers a place to set your bottle when filling
- 6 Heavy duty vandal-resistant stainless steel body
- Custom colors and logos available
- Optional Manual push button
- Filtration options available
- Cost-effective
- Antimicrobial backsplash





All Stainless Steel Sensor Operated Bottle Filler BF2S-BCD (with optional bottle counter display)

BF2S

- Uses refrigerated water from host water cooler
- Environmentally friendly design reduces plastic bottle consumption
- ADA compliant
- Heavy duty design



H²O-To-Go!® Deck Mount Sensor Operated Bottle Filler BF12-BCD

H²O-To-Go! BF12-BCD

- No-splash laminar flow provides quick 1 gpm flow rate
- Automatic LED lighting brightens when bottle is detected, (when Bottle Counter Display [BCD] is specified)
- Grey trim allows for seamless components
- Deck mount design
- Uses refrigerated laminar flow water from host water cooler
- Manual push button optional



All Stainless Steel Push button
Operated Deck Mount Bottle Filler

- Deck mount design
- Uses refrigerated laminar flow water from host water cooler
- 100% lead and brass free and ADA compliant



Heavy-Duty, Deck-Mounted, Touchless, Universal, Compact Water Bottle-Filling Station

BF2SC

- Compact Design and Adjustable Tray Retrofits Existing Drinking Fountains.
- Hands Free Sensor Operation
- Heavy Duty Stainless Steel Cabinet
- 1 GPM Fill Rate (Min. Set Pressure 40 PSI)
- Lead Free
- Optional push button activation available

BOTTLE FILLERS Refrigerated

BF48

- Sensor operation delivers a 1.0 GPM flow rate
- Can be mounted in a 4" or larger wall space for simple installation virtually anywhere
- Slim and trim, vandal resistant design blends into any environment
- Fabricated of type 304 stainless steel polished to a satin finish
- ADA compliant with forward and side reach requirements
- Integral 8 GPH chiller mounted below
- Custom colors and logos available







Semi-Recessed Sensor Chilled Bottle Filler BF48



BF38

- Push button operation delivers a 1.0 GPM flow rate
- Semi-recessed, can be mounted in a 4" or larger wall space for simple installation virtually anywhere
- Slim and trim, vandal resistant design blends into any environment
- Fabricated of type 304 stainless steel polished to a satin finish
- ADA compliant with forward and side reach requirements
- Integral 8 GPH chiller mounted below

Semi-Recessed Push Button





Murdock's Maintenance Advantage® ensures easy fixes in less time and fewer necessary repair parts, all at less cost!



So light & easy to service!

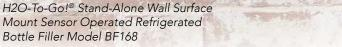
- Easy access with only two top screws to loosen
- Self-holding, lightweight face tilts forward for easy maintenance



Very low profile!

Stand-alone H²O-To-Go!® indoor bottle filler (BF16) with remote chiller (A9100080-A)

- 8 gph Chiller
- Bottle Filler shown with Bottle Counter Display Option
- Optional filtration available





Drinking Fountains With Bottle Fillers

A151 & A151.8 Series

- Barrier free wall mount construction
- 18 gauge, type 304 stainless steel with a brushed finish
- Unique two-piece contoured rectangular bowl
- Integral P-trap, stainless steel bubbler and bottle filler
- ADA compliant

Rounded Box Barrier-Free Wall Mount Drinking Fountain with Sensor Activated Bottle Filler A151400S-BF4-BCD





Rounded Box 14-Gauge Stainless Steel Box Barrier-Free Wall Mount Bi-Level Drinking Fountain A152400S-FG-BF4-BCD



Rounded Box Chilled Barrier-Free Wall Mount Bi-Level Drinking Fountain with Sensor Activated Bottle Filler A152408F-BF4-W32-BCD

A151 & A151.8 Series



- Barrier free wall mount construction
- 18 gauge, type 304 stainless steel with a brushed finish
- Unique two-piece contoured rectangular bowl
- Integral P-trap, stainless steel bubbler and bottle filler
- ADA compliant



Rounded Box Chilled Barrier-Free Wall Mount Drinking Fountain with Sensor Activated Bottle Filler A151408S-BF4-BCD



Oval Bowl Chilled Barrier-Free Wall Mount Bi-Level Drinking Fountain with Sensor Activated Bottle Filler A132408S-BF4-W32-BCD



Oval Bowl Barrier-Free Wall Mount Drinking Fountain with Sensor Activated Bottle Filler A131400S-BF4-BCD

A132W32 & A132.8 Series

- Wall mount bi-level construction
- 18 gauge, type 304 stainless steel with a brushed finish
- Activated by self-closing front push button
- Integral P-trap, stainless steel bubbler and bottle filler
- ADA compliant





Oval Bowl Barrier-Free Wall Mount Drinking Fountain with Sensor Activated Bottle Filler A131400S-BF4-BCD

A131 & 131.8 Series

- 18 gauge, type 304 stainless steel with a brushed finish
- Activated by self-closing front push button
- Unique two-piece contoured round bowl
- Integral P-trap, stainless steel bubbler and bottle filler
- ADA compliant





Oval Bowl Chilled Barrier-Free Wall Mount Drinking Fountain with Sensor Activated Bottle Filler A131408S-BF4-BCD





14-Gauge Stainless Steel Box Wall Mount Drinking Fountain A441400S-FG

Rounded Box ADA Wall Mount Drinking Fountain A151400S



Short contoured box fountain constructed of 14-gauge type 304 stainless steel

- Stainless steel anti-rotational, non-squirt bubbler
- Integral P-trap



• Stainless steel anti-rotational, non-squirt bubbler

- Integral P-trap
- 14-gauge model available





Stainless Steel Recessed Drinking Fountain with Cuspidor A481400S-CUSP (for drinking fountain & cuspidor -also available separately)

A481 Series

- Recessed 18-gauge, type 304 stainless steel construction with 16-gauge frame
- Stainless steel bubbler
- Optional cuspidor (-CUSP)



Push Button Bubbler Wall Mounted Drinking Fountain GWB24

GWB24

- Round bowl 18-gauge, type 304 stainless steel construction
- Stainless steel push button bubbler



A421 Series

- Round fountain constructed of 18-gauge, type 304 stainless steel
- Stainless steel anti-rotational, non-squirt bubbler
- Integral P-trap



Oval Bowl Wall Moun Drinking Fountain A421400S



A4B1Series

- Simple and economical 18-gauge, type 304 stainless steel construction
- Stainless steel push button bubbler
- Optional P-trap (-PT1)



Square Wall Mount Drinking Fountain A4A1400Q

A4A1 Series

- Economical square 18-gauge, type 304 stainless steel construction
- Great choice for small spaces
- Push button bubbler





A181 Series



- 18-gauge, 304 stainless steel cabinet with 16-gauge frame
- Stainless steel, non-squirt bubbler
- Optional cuspidor (-CUSP)
- ADA compliant

Barrier-Free Stainless Steel Recessed Drinking Fountain with Cuspidor A181400S-CUSP

(for drinking fountain & cuspidor - also available separately)



A132-SO Series

- 18-gauge, type 304 stainless steel wall mount design with 32" back panel
- Stainless steel bubbler and integral P-trap
- ADA compliant
- Patented Integral Stop
- Sensor activation



A131 Series



- Round, wall mount design
- Stainless steel anti-rotation, non-squirt bubbler and integral P-trap
- ADA compliant

DRINKING FOUNTAINS Accessible

14-Gauge Stainless Steel Box Barrier-Free Wall Mount Bi-Level Drinking Fountain A152400S-FG-W32





A152-SO SERIES & A152FG Series

18-gauge, type 304 stainless steel construction with 32" back panel



- Bi-level wall mount contoured box fountains
- Integral P-traps
- 14-gauge model available
- ADA compliant



Recessed, Inverted, Ligature-Resistant Drinking Fountain & Water Bottle Filling Station - In-Wall Refrigeration (8GPH), ADA, Stainless Steel

AR81.8-BF

- Ligature-Resistant
- Semi-Recessed Wall Mounted Bottle/Cup Filler Drinking Fountain (DF Optional) Combo
- 16 Gauge Type 304 Stainless Steel
- Barrier Free When correctly installed
- Meets ADA Forward and Side Reach Requirements



Free Wall Mount Drinking
Fountain A151400S

A151 & A151FG Series

Long contoured box style fountain constructed of 18-gauge, type 304 stainless steel

- Stainless steel bubbler and integral P-trap
- 14 gauge model available (shown on left)







Recessed, Ligature-Resistant Drinking Fountain & Water Bottle Filling Station - In-Wall Refrigeration (8GPH), Non-ADA, Stainless Steel







- Wall mount 18-gauge, type 304 stainless steel construction
- Stainless steel bubbler and integral P-trap
- ARI rated at 8 gallons/hour
- ADA compliant



Barrier-Free (Chiller on Top) Stainless Steel Recessed Chilled Drinking Fountain A181408S

AI81 Series

- Vandal resistant electric design is inverted for ADA compliance
- 18-gauge, type 304 stainless steel construction with 16-gauge frame
- Stainless steel bubbler
- ARI rated at 8 gallons/hour



A152.8-SO Series

Rounded Box, Chilled Barrier-Free, Bi-Level Wall Mounted Drinking Fountain -Sensor Activated



- Ligature-Resistant
- Hands-free sensor with wave-on/wave-off operation
- Child or adult ADA compliant -when properly installed
- Sensor with a maximum run time of 10 seconds or less
- Lead-free
- 100-mesh inlet strainer

Bottle Filler

- Ligature-Resistant
- Hands-free sensor activation
- ADA compliant reach requirement
- The sensor is battery operated
- Laminar flow water supply to reduce splashing
- 1 gallon (3.78 liters) fill rate
- The sensor has 20-second maximum run time



Oval Bowl Chilled Barrier-Free Wall Mount Drinking Fountain A131408S

A131.8 Series

- Wall mount 18-gauge, type 304 stainless steel vandal resistant construction
- Polished stainless steel anti-rotation, non-squirt bubbler
- ARI rated at 8 gallons/hour
- ADA compliant



A132.8 Series

- Bi-level wall mount 18-gauge, type 304 stainless steel construction
- Stainless steel bubbler and integral P-trap
- ARI rated at 8 gallons/hour
- ADA compliant





Rounded Box Chilled Barrier-Free Wall Mount Drinking Fountain A151408S

> 14-Gauge Stainless Steel Box Chilled Barrier-Free Wall Mount Drinking Fountain A151408S-FG



A151.8 Series

- Wall mount 18-gauge, type 304 stainless steel construction
- Polished stainless steel anti-rotation, non-squirt bubbler
- ARI rated at 8 gallons/hour
- ADA compliant



Manufacturing Divisions

WATER CONTROLS











DRAINAGE





PLUMBING FIXTURES & ACCESS









FIRE PROTECTION











MANUFACTURING SUPPORT









Sales & Distribution

















L1001555





