murdock[®]

DRINKING FOUNTAIN

A171-UG-VR Series BASE MODEL A171400S-UG-VR

BARRIER FREE, VANDAL RESISTANT BUTTON, WALL MOUNTED DRINKING FOUNTAIN

STANDARD FEATURES

- Rough-Ins Match Other Manufacturer's for Easy Replacement
- EZ Door[®] Filter, 30-Second Filter Replacement Option
- Child or Adult ADA Compliant (When Properly Installed)
- Apron and One-Piece Bottom Wrapper is Satin Finish Or Gray Powder Coat Finish
- 304 Stainless Steel Basin and Flush Mounted Chrome Plated Brass Button
- Polished Stainless Steel, Anti-Rotation, Non-Squirt Bubbler
- 100-Mesh Inlet Strainer
- Hanging Bracket provided
- Auto-Stop Allows Service of Cartridge and Strainer Without Shutting Off Water Supply Stop
- Lead-Free

SUGGESTED SPECIFICATIONS

Model A171100S-UG-VR is a self-contained Drinking Fountain. Unit shall be activated by a Vandal Resistant, Chrome Plated Brass Pushbutton using less than 5 pounds of force. Bubbler shall be Lead-Free Stainless Steel with an integrally designed non-squirt feature and operate on a pressure range of 20-105 PSIG. Basin shall be constructed from 304 Stainless Steel and have an Integral Drain. Cabinet shall be Stainless Steel with Satin Finish or Galvanized/ Galvannealed Steel with Gray Powder Coat Finish. Unit shall be certified to Public Law 111-380 (NO-LEAD) and NSF/ANSI/CAN 61. Fixture meets ADA, ADA Standing Person, and ADA Child requirements when mounted appropriately.





"RATED FOR INDOOR AND OUTDOOR USE"

MODEL: (Must Specify)

Musi Specity)

FLEXIBLE BUBBLER A171100F-UG-VR Gray Finish A171400F-UG-VR Satin Stainless Finish

STAINLESS STEEL BUBBLER

A171100S-UG-VR Gray Finish A171400S-UG-VR Satin Stainless Finish (Shown)

OPTIONS:

(Additional costs may apply.)

LOGO Customer Specified Logo / Graphics

ACCESSORIES:

(Additional costs may apply. Accessory items are packaged separately.)

- -WF1EZ 1500-Gallon Capacity Easy Door[®] Filter¹ 30-Second Replacement (*Patent Pending*)
- -WF3 3000-Gallon Capacity Water Filter¹

NOTES:

¹- Refer to Supplemental Submittal Sheet for details.

Compatible Mounting Support Carrier

Jay R. Smith Mfg. Co. Figure # 0830 https://www.JRSmith.com

NOTE: Units installed with exposure to extreme hot or cold temperatures require adequate protection. Units are not freeze resistant. Refer to Installation Instructions for complete details.

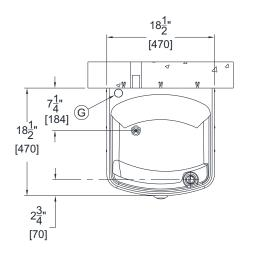
A WARNING: Cancer and Reproductive Harm - www.P65Warnings.ca.gov

MURDOCK MFG. • 15125 Proctor Avenue • City of Industry, CA 91746 USA Phone 800-453-7465 or 626-333-2543 • Fax 626-855-4860 • www.murdockmfg.com

Member of MORRIS GROUP

SINCE 1853

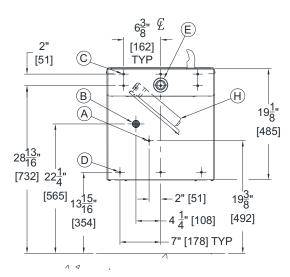
DRINKING FOUNTAIN

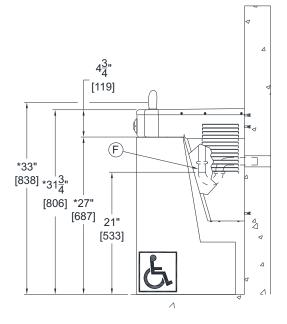


A171-UG-VR Series BASE MODEL A171400S-UG-VR

BARRIER FREE, VANDAL RESISTANT BUTTON, WALL MOUNTED DRINKING FOUNTAIN

- A. 3/8" O.D. SUPPLY INLET
- B. WASTE OUTLET FOR P-TRAP BY OTHERS FOR PROVIDED 1-1/4" O.D. TAILPIECE
- C. Ø3/8" HANGER BRACKET PUNCHING, 6 PLACES FOR ANCHORING HARDWARE BY OTHERS
- D. Ø1/4" PUNCHING, 3 PLACES FOR ANCHORING HARDWARE BY OTHERS
- E. PUSHBUTTON CARTRIDGE
- F. 1-1/4" [32] O.D. TAILPIECE FOR P-TRAP BY OTHERS
- G. REMOVABLE PLUG FOR BOTTLE FILLER (-BF11 OR -BF12 ONLY)
- H. OPTIONAL -WF1EZ, EZ DOOR® FILTER





GENERAL NOTES:

- 1. ALL DIMENSIONS ARE IN INCHES [MM]
- *2. DIMENSIONS SHOWN ARE FOR ADA ADULT HEIGHT. ADJUST VERTICAL
- DIMENSIONS AS NECESSARY TO COMPLY WITH FEDERAL, STATE, & LOCAL CODES
- 3. STOP VALVE & P-TRAP, NOT SUPPLIED

4. IMPORTANT: DRINKING FOUNTAIN MUST BE ATTACHED TO WALL WITH APPROPRIATE ANCHOR SCREWS

Model Number & Options Quantity manufactures tolerand minus ½" nominal and change without notice, assumes no responsit void or superseded da may change with the a optional accessories. I Member of Morris Gro	IMPORTANT: Dimensions are shown for reference only. Refer to product Installation Manual for complete details prior to Rough-in.				
Company	UMMARY URING Wodel Nuc		Quantity	All dimensions are subject to manufactures tolerance of plus or minus ½" nominal and subject to change without notice. Murdock assumes no responsibility for use of	
A S Signature (Approval for Manufacturing) Date current specifications.	S S S S C L D Company C C Contact C Contact C Contact (Approval Manufactu			assumes no responsioning to use on void or superseded data. Dimensions may change with the addition of optional accessories. Murdock Mfg.™, Member of Morris Group International™. Please visit www.murdockmfg.com for most current specifications.	

MURDOCK MFG. • 15125 Proctor Avenue • City of Industry, CA 91746 USA Phone 800-453-7465 or 626-333-2543 • Fax 626-855-4860 • www.murdockmfg.com

Member of MORRIS GROUP